

LED Pulse Counters – Codix 540


- Simple programmable pulse counter
- Single channel totaliser

AC/DC
10 260V



Wide temper-

ature range



terminal

protection

rating









e Pulse counter/ Totaliser

Powerful

Power supply AC/DC

• Fast count input Input frequency max. 60 kHz

Front bezel

dimensions

- Robust housing IP 65 protection
- LED display Very bright, 14 mm high
- Simple totalizing and quantity counters Single channel count input and reset input

Programmable for positive (PNP) or negative (NPN) switching input pulses Fast count input with an input frequency of max. 60 kHz, can be damped to 30 Hz for mechanical contacts

• Fast start-up time

Detects incoming pulses just 16 ms after being switched on -> so no pulses are lost with a simultaneous motor start-up



programming

User-friendly

• Big keys

Can also be operated when using gloves

• Easy to programme Easy menu-driven programming and operation Possibility to enter the programming mode during operation, with

authentication query

Universal

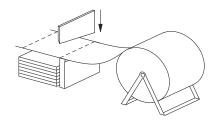
- Programmable decimal point Can be set between 0.0 and 0.000
- Manual or electrical reset Tamper-proof, due to lockable reset function
- AC or DC power supply With sensor power supply

Inputs

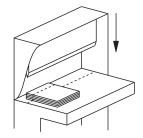
As an alternative to the HTL inputs, devices with a 4 ... 30 V DC input level are available, for use as parallel displays for PLCs

Applications for Pulse Counters/ Totalisers

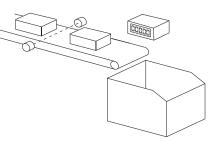
- Simple count tasks such as quantity and piece counting
- Accessories, OEM equipment or retrofitting to production machines
- Piece counting on die cutters, presses, extruders, woodworking machines, drilling machines, pick-and-place machines, guillotines, special-purpose vehicles etc.



Piece-counting



Number of cuts



Piece-counting on conveyor



LED Pulse Counters – Codix 540

Technical data:

Supply	10 30 V DC, with reverse polarity protection
voltage(U _B):	90 260 V AC
Current consumption:	max. 50 mA, 6 VA
Display:	6-digit red 7-segment LED display;
	14 mm [0.551"] high
Data backup:	EEPROM
Housing:	dimension 96 x 48 mm [3.78 x 1.89"]
	according to DIN 43 700; RAL 7021, grey
Polarity of Inputs:	programmable, npn or pnp for all inputs
Input resistance:	approx. 5k Ω
Counting frequency*:	max. 60 kHz, can be damped to 30 Hz,
	depending on operating mode
Reset time:	5 ms
Ambient temperature:	–20 +65 °C [–4 °F 149 °F] non-condensing
Storage temperature:	–25 +70 °C [–13 °F 158 °F]
Altitude	up to 2000 m

DI	~~	Ŀ	Ъ	5	~	ro	m:
וט	υι	Λ.	u	ıa	ч	a	

Dimensions:

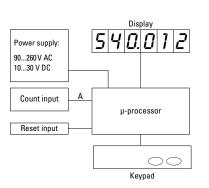
48 [1.89]

45^{+0.6} [1.772^{+0.024}

96 [3.78]

92+0.8 [3.622+0.032]

Panel cut-out:



44.9 x 91.9 [1.768 x 3.619]

> 15.5 [0.61]

 $\bigcirc \bigcirc$

max. 19 [0.748]

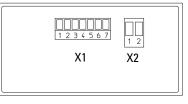
67.1 [2.642]

6.5 [0.256] 4 [0.158]

Input switching level	DC-version:	
(standard version):	low: 0 0.2 [0 0.008	3"] x U _B [V DC]
	high: 0.6 [0.024"] x U _B	30 V DC
	AC-version	
	low 0 4 V DC	
	high 12 30 V DC	
Input switching level	low 0 2 V DC	
4 30 V DCversion:	high 4 30 V DC	
Voltage output for	24 V DC ±15 %/100 mA for AC-version	
sensors:		
EMC:	Emitted interference	EN55011 Class B
	Immunity to interference:	EN61000-6-2
Device safety:	design to:	EN61010 Part 1
	protection:	Class 2
	application area:	Soiling Level 2
Protection:	IP 65 front side	
Weight:	approx. 150 g [5.291 oz]	

*for further specifications please refer to the manual

Connections:



Connection: X2

	Pin	AC-version	DC-version
ĺ	1	90 260 V AC	0 V DC (GND)
	2	90 260 V AC	10 30 V DC


Connection X1

Pin	AC-version	DC-version	
1	n.c.		
2	n.c	n.c	
3	Reset		
4	n.c		
5	INP		
6	GND out	n.c.	
7	+24 Vout n.c.		

Delivery specification:

Digital display Mounting clip Gasket 2 screw terminals Multilingual operating instructions

Order code:



Replacement parts:

7-pin screw terminal 2-pin screw terminal RM 3,81 1 ... 7: N100387 RM 5,08 1 ... 2: N100133